

# SÓLAS

**CONTEMPORARY FIRE** 


### **VENT-FREE GAS FIREPLACES**

#### **ONE6 VF**, SHOWN WITH SATIN BLACK SURROUND

## The SÓLAS Story

The name SÓLAS derives from the Gaelic word meaning *"Light."* At SÓLAS, we proudly deliver light and transform interiors with the warmth and beauty of fire.

As a hearth industry leader, SÓLAS brings world-class engineering and manufactures only the highest quality products. For customers who demand the very best – SÓLAS delivers. Every product we make is built to last a lifetime.





Product specifications subject to change without notice.

# SÓLAS: Skillfully Designed, Expertly Manufactured & Built to Last

SÓLAS Vent-Free gas fireplaces can be installed practically anywhere. Because venting is not required, the product's unique wall-mount design allows the freedom to install a fireplace on any internal or external wall without the need for major renovations. SÓLAS Vent-Free state-of-the-art designs are a simple solution to bring warmth and ambiance to your home or office.

#### **Innovative Design**

Through innovation and with a focus on quality, SÓLAS has become an industry leader in gas fireplace technology. Our line of highly-efficient products offers all of the features in demand by today's design-driven homeowner.

#### **Industry Experience**

With more than 40 years of experience, our team brings industry know-how to the gas fireplace market. Our passion, expertise and knowledge propels us forward to create products that are built to last.

#### **Finest Quality**

Our products are made to the highest standard without compromise. We design and manufacture products that are built to last by using heavier gauge materials, fully-welded fireboxes and state-of-the-art gas control systems.

#### Made With Pride In The USA

All SÓLAS products are proudly designed and manufactured in the USA. With a core focus on research and development – we are driven to bring the best solutions and quality innovations to market.



#### Ease of Installation & Service

We engineer our products with installation and service in mind. Always striving to improve, SÓLAS products provide unique solutions for the most challenging installations.

#### Our Promise

SÓLAS is recognized as a manufacturer of high quality products. Every fireplace is designed, tested and approved to the latest ANSI and CSA standards for use in North America and backed with a limited lifetime warranty.





# FORTY6 VF LINEAR WALL-MOUNT VENT-FREE GAS FIREPLACE

The SÓLAS FORTY6 VF with its bold linear design makes a statement in any setting. The FORTY6 VF is commonly used as an efficient supplemental heat source in larger rooms, foyers, and lobbies. It can be mounted on combustible surfaces, eliminating the need for specialized construction, framing, or venting, allowing for quick and easy installation on interior or exterior walls—in new or existing construction. With six interchangeable surround options, the FORTY6 VF allows home owners to add a dramatic focal point to their interior designs. A state-of-the-art programmable thermostatic remote control and a safety screen come as standard.

#### Features

- Wall-Mounted
- Ease of Installation, Simply Hangs on the Wall
- Natural Gas or Propane
- 6 Interchangeable Surround Options
- Automatic Pilot Ignition
- Automatic Hi/Lo Flame Height Adjustment
- Reflective Porcelain Enamel Liners
- Programmable Thermostatic Remote Control
- Modern-Mesh Safety Screen

### **Specifications**

Listed to ANSI Z21.11.2-2013 by PFS•TECO

#### Clearances

Fireplace to Side Walls ... 6" (152mm) Fireplace to Ceiling ....... 12" (305mm) Fireplace to Floor ........... 3" (76mm)

# SÓLAS One-Touch Remote (standard)



#### **Surround Options**



Stainless Steel



Steel Grey



Stainless Steel and Satin Black Combination







Satin Black

# TWENTY6 VF LANDSCAPE WALL-MOUNT VENT-FREE GAS FIREPLACE

The SÓLAS TWENTY6 VF is a versatile wall-mount "landscape" design fireplace that can be placed in almost any room in a variety of home and commercial settings. The TWENTY6 VF is also an ideal model for homeowners who want to add supplemental zone heating at "couch height." The TWENTY6 VF is the answer for an easy and flexible fireplace installation, it can be mounted on combustible surfaces, eliminating the need for specialized construction, framing, or venting. With six interchangeable surround options, this widely popular model is the perfect choice in both modern and traditional interiors. A state-of-the-art programmable thermostatic remote control and a safety screen come as standard. Optional Corner Mounting Kit available.

#### Features

- Wall-Mounted
- Ease of Installation, Simply Hangs on the Wall
- Natural Gas or Propane
- 6 Interchangeable Surround Options
- Automatic Pilot Ignition
- Automatic Hi/Lo Flame Height Adjustment
- Programmable Thermostatic Remote Control
- Optional Corner Installation Kit Available
- Modern-Mesh Safety Screen

### **Specifications**

| BTU Rate Range (NG) | 26,000 - 16,000/hr              |
|---------------------|---------------------------------|
| BTU Rate Range (LP) | 30,000 - 19,000/hr              |
| Viewing Area        | 26" (660mm) W x 14½" (368mm) H  |
| Dimensions          | 38¾" (984mm) W x 27¼" (692mm) H |
|                     | x 75∕%" (194mm) D               |
| Efficiency          | Up to 99%                       |
| Remote Control      | Standard                        |

Listed to ANSI Z21.11.2-2013 by PFS+TECO

### Clearances

Fireplace to Side Walls ... 6" (152mm) Fireplace to Ceiling ....... 12" (305mm) Fireplace to Floor ......... 3" (76mm)





### **Surround Options**



Stainless Steel



Stainless Steel and Satin Black Combination



Stainless Steel and Steel Grey Combination



Steel Grey





Satin Black

Pure White



#### ONE6 VF, SHOWN WITH STEEL GREY SURROUND



#### ONE<sub>6</sub> VF PORTRAIT WALL-MOUNT VENT-FREE GAS FIREPLACE

The SÓLAS ONE6 VF wall-mount, our smallest model in portrait format, is designed as our leading space saver. Utilizing little wall space as is, this model also has an optional corner kit available, which saves even more wall space in smaller living areas. Ease of installation allows for multiple ONE6 VF fireplaces to be installed for efficient supplemental zone heating. This versatile fireplace instantly adds warmth and can be mounted on combustible surfaces, eliminating the need for specialized construction, framing, or venting. A state-of-the-art programmable thermostatic remote control and a safety screen come as standard. Six interchangeable surround options.

#### **Features**

- Wall-Mounted
- · Ease of Installation, Simply Hangs on the Wall
- Natural Gas or Propane
- 6 Interchangeable Surround Options
- Automatic Pilot Ignition
- Automatic Hi/Lo Flame Height Adjustment
- Programmable Thermostatic Remote Control
- Optional Corner Installation Kit Available
- Modern-Mesh Safety Screen

### **Specifications**

| BTU Rate Range (NG) | 16,000 - 12,500/hr             | Fireplace to Side Wal |
|---------------------|--------------------------------|-----------------------|
| BTU Rate Range (LP) | 18,000 - 11,000/hr             | Fireplace to Ceiling  |
| Viewing Area        | 16" (406mm) W x 18" (457mm) H  | Fireplace to Floor    |
| Dimensions          | 23½" (597mm) W x 30" (762mm) H |                       |
|                     | x 75∕8" (194mm) D              |                       |
| Efficiency          | Up to 99%                      |                       |
| Remote Control      | Standard                       |                       |
|                     | NEW SOLAS On                   | e-Touch Remote        |

Listed to ANSI Z21.11.2-2013 by PFS+TECO

#### Clearances

Fireplace to Side Walls ... 6" (152mm) Fireplace to Ceiling ...... 12" (305mm) 



### **Surround Options**



Stainless Steel and Satin Black Combination



Stainless Steel and Steel Grev Combination



Steel Grev



Satin Black

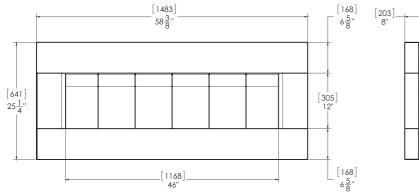
(standard)



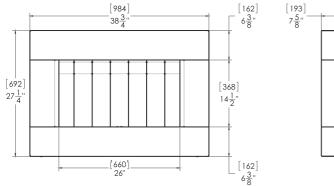
Pure White

# **Dimensional Drawings**

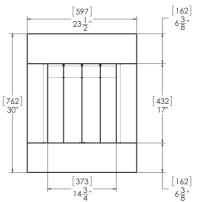
FORTY6 VF



TWENTY6 VF









# **Additional SÓLAS Products**



**SLIM-LINE BUILT-IN** The SÓLAS Built-In series, available in 6 sizes, with a 12" depth, it is one of the slimmest in the industry!



THIRTY8 BUILT-IN This award-winning design has options to customize for either a traditional or contemporary design style.



OUTDOOR SERIES SÓLAS Wall-Mounts are available for outdoor use to extend your time outside with warmth! Available in 3 sizes.



**DIRECT-VENT WALL-MOUNT** The Direct-Vent Wall-Mount, available in 3 sizes, and 6 different surround options to give you the look you want.



**TWENTY6 FIREPLACE INSERT** High-efficiency with a timeless design. The unit is designed to maximize the fire view.



**ONE6 FREESTANDING STOVE** A contemporary freestanding stove that works in both a modern or traditional setting. Available in 3 color options.



SÓLAS is family-owned and operated. Patrick and Mary Moynihan, founders, together with their son David, head of Engineering and R&D, bring a unique perspective to the marketplace. Since first introducing the SÓLAS product line to the North American market in 2007, the Moynihan's hard work and passion for innovation delivers much light into customers' homes and will continue to for years to come.



SÓLAS Photo Gallery



452 SUNAPEE STREET, NEWPORT, NH 03773 (603) 298-5169 solasfires.com

A Division of Progressive Manufacturing Inc.



SÓLAS Video Gallery

Printed in the U.S.A. 10-2022-VF-2M